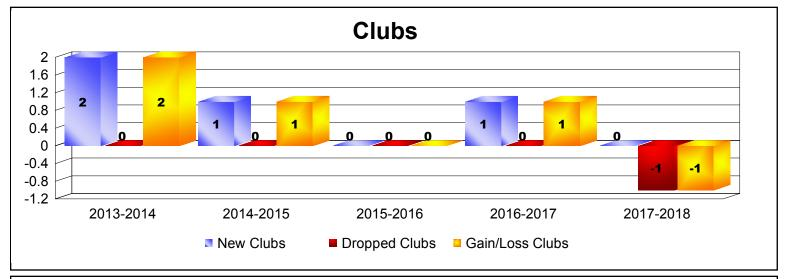
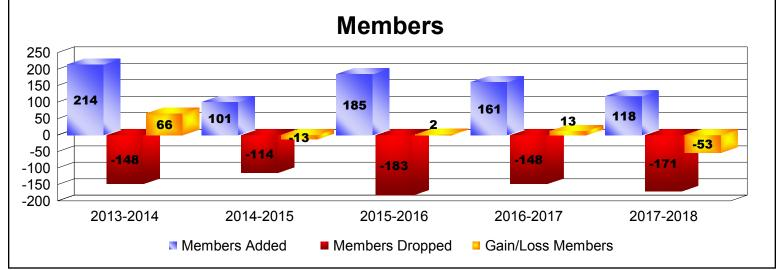
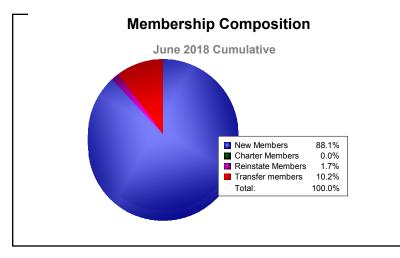
District 114 W

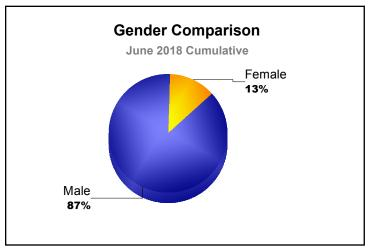
As of June 2018 Cumulative

Year	New Clubs	Dropped Clubs	Gain/ Loss Clubs	New Members	Charter Members	Reinstate Members	Transfer Members	Total Member Added	Total Members Dropped	Gain/ Loss Members
2013-2014	2	0	2	155	50	4	5	214	-148	66
2014-2015	1	0	1	75	21	2	3	101	-114	-13
2015-2016	0	0	0	177	0	0	8	185	-183	2
2016-2017	1	0	1	124	30	1	6	161	-148	13
2017-2018	0	-1	-1	104	0	2	12	118	-171	-53
Average	1	0	1	127	20	2	7	156	-153	3









MBR0065 Page 1 of 1 8/27/2018 9:22:41AM